# YOLO COUNTY

# MENTAL HEALTH COURT & ADDICTION INTERVENTION COURT

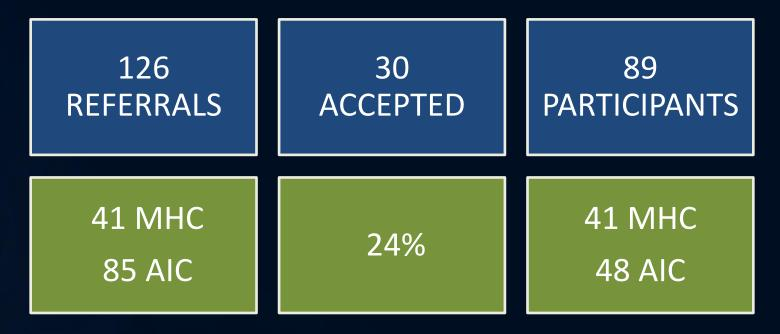
# FY 2022-23 OUTCOMES

EVERY CRIMINAL JUSTICE DATA POINT REPRESENTS A LIFE.

# MENTAL HEALTH COURT (MHC) & ADDICTION INTERVENTION COURT (AIC) OVERVIEW –

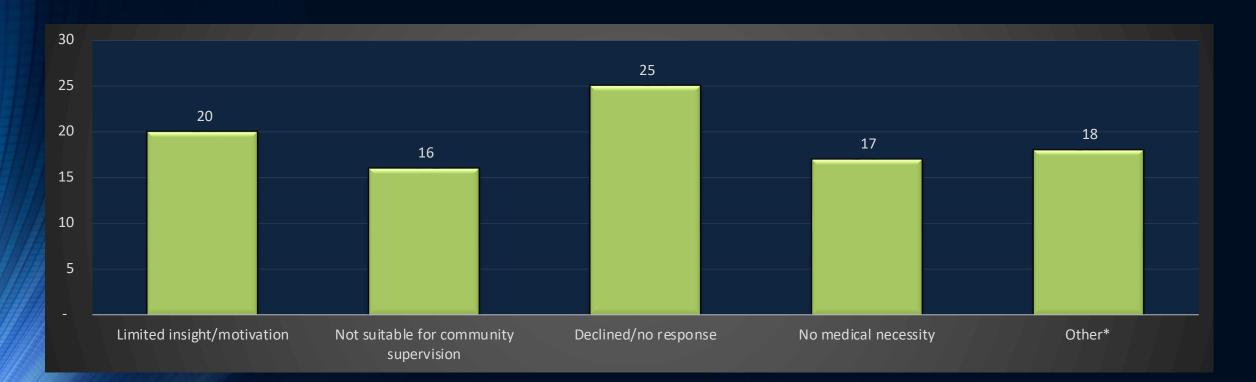
**Referrals and Demographic Data** 

# MENTAL HEALTH COURT (MHC) & ADDICTION INTERVENTION COURT (AIC)



#### 30 max at any given time for each program

#### MHC & AIC REASONS FOR DENIAL

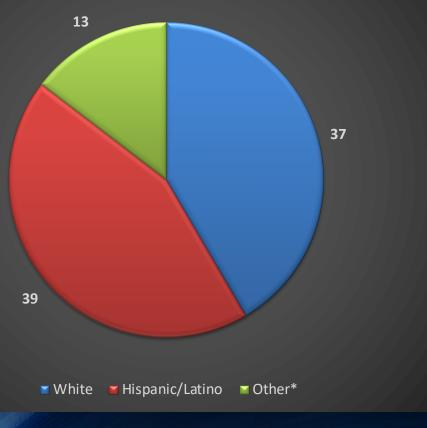


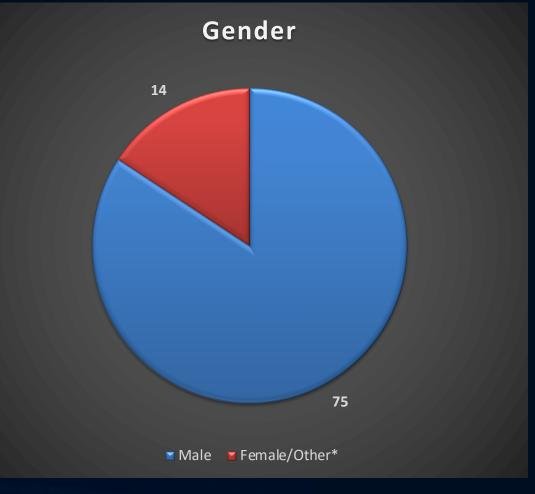
Includes: withdrawn by attorney; not Yolo residents; and not evaluated by end of fiscal year

\*

### MHC & AIC PARTICIPANT DEMOGRAPHICS All Adults Age 21+

#### Race/Ethnicity

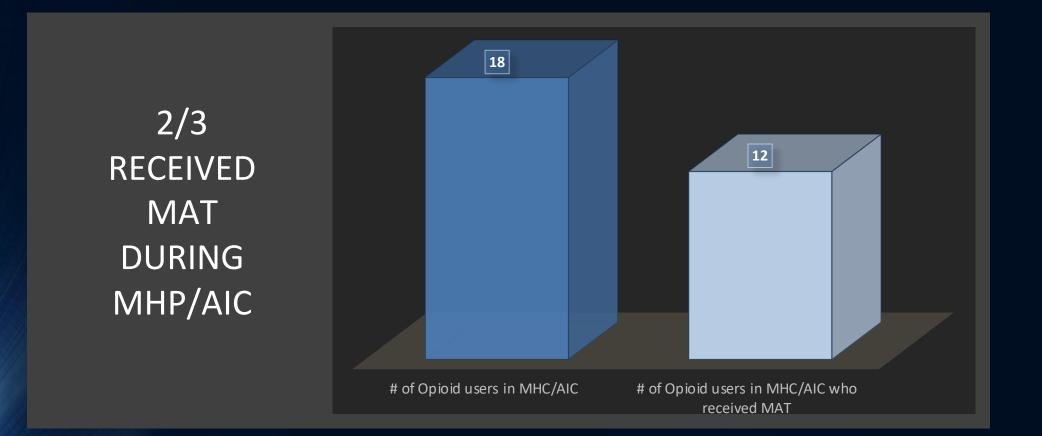




\* Includes: African American, Native American, and "Other"

\* Includes: Female and Transgender

#### MEDICATION ASSISTED TREATMENT (MAT) AMONG MHC & AIC PARTICIPANTS WHO WERE OPIOD USERS



#### MENTAL HEALTH COURT OUTCOMES -

#### **Treatment, Arrests, & Hospital Utilization Data**

1-year prior to enrollment vs. time enrolled in MHC

#### MHC OUTCOMES: SUBSTANCE USE TREATMENT

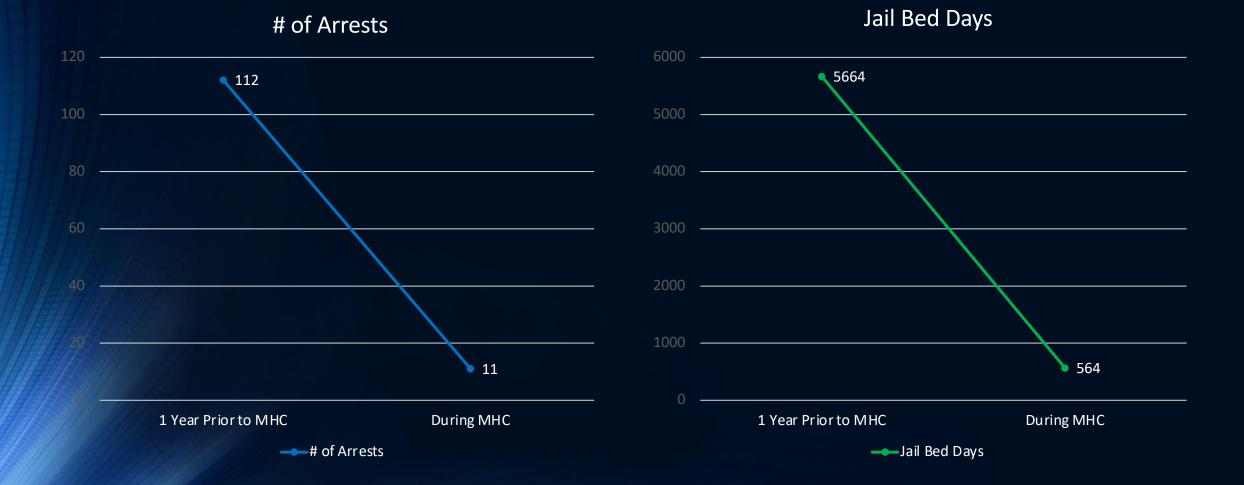
# MHC PARTICIPANTS IN SUD TREATMENT	
Methamphetamine	22
Opiates	*
Alcohol	*
Alcohol and Other Substances	*
None	*
TOTAL	41

\* Data suppressed due to small numbers to preserve confidentiality



Days in SUD Treatment

## MHC OUTCOMES: 90 % REDUCTION IN ARRESTS & JAIL BED DAYS

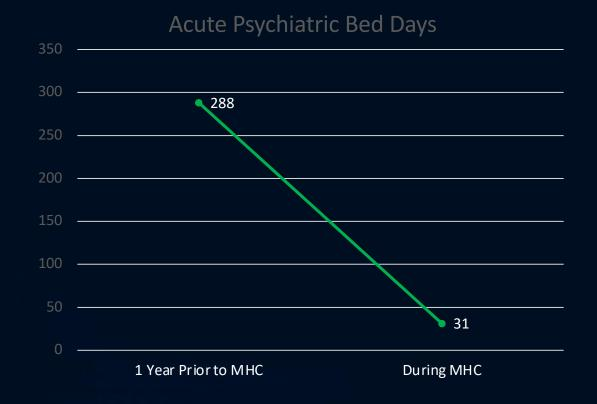


## MHC OUTCOMES: REDUCTION IN HOSPITAL BED DAYS

#### 100% Reduction in State Hospital Bed Days

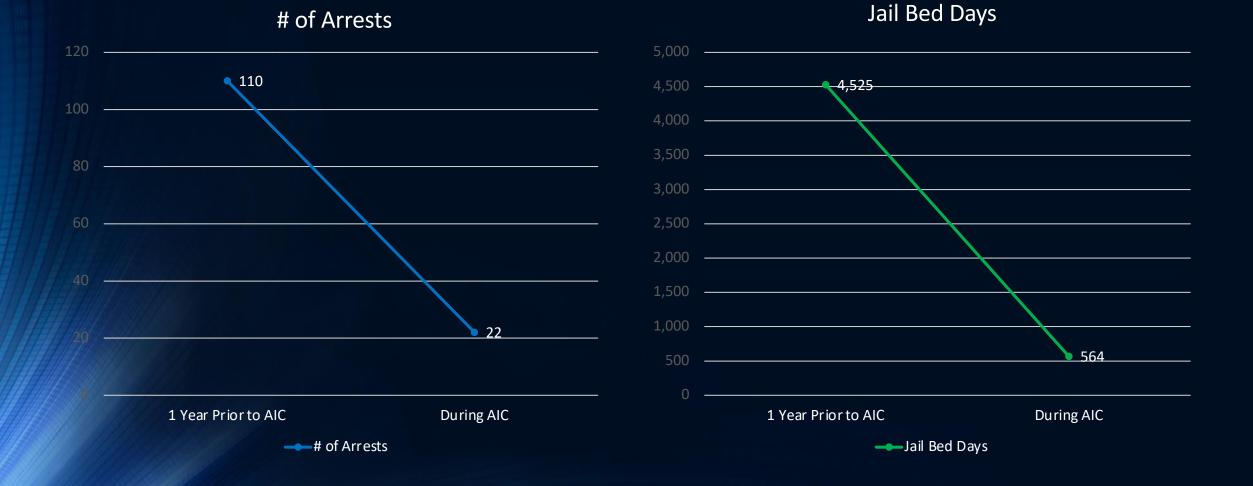
# State Hospital Bed Days **\$**582 1 Year Prior to MHC During MHC

#### 89% Reduction in Acute Psychiatric Bed Days



## ADDICTION INTERVENTION COURT OUTCOMES 2022-2023

## AIC OUTCOMES: 80% REDUCTION IN ARRESTS & JAIL BED DAYS



#### AIC SUBSTANCE USE TREATMENT DAYS

**#** Of Bed Days For All Participants

